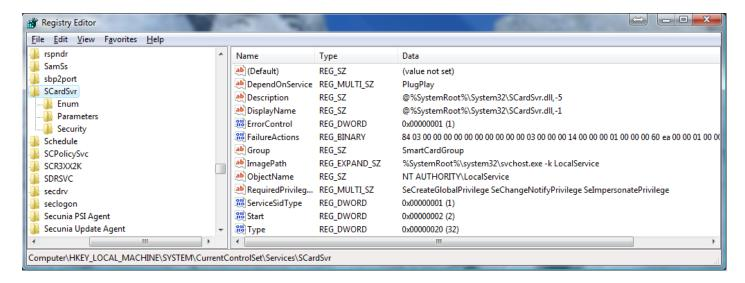
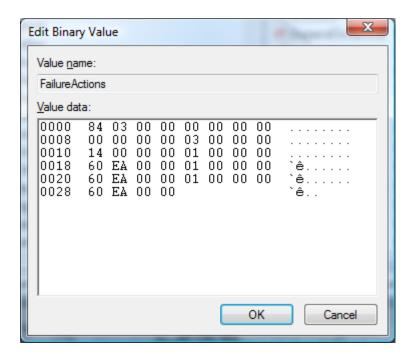
Click Start, type: *regedit.exe* in the white search box. Back up your registry before proceeding. Instructions: http://windowsxp.mvps.org/registry.htm

Navigate down to: HKEY\_LOCAL\_MACHINE\SYSTEM\CurrentControlSet\Services\SCardSvr

Mirror your computer to these settings.

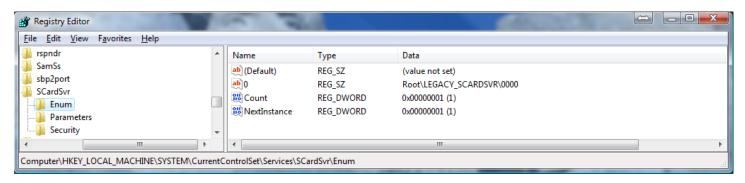


## FailureActions Data

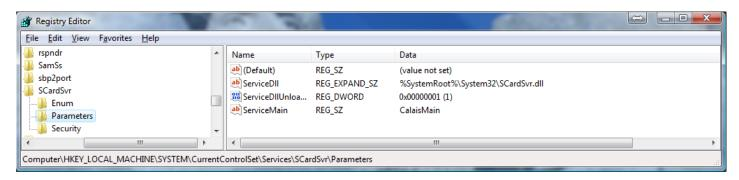


Windows Vista 32 bit settings to reenable Smart Card Service

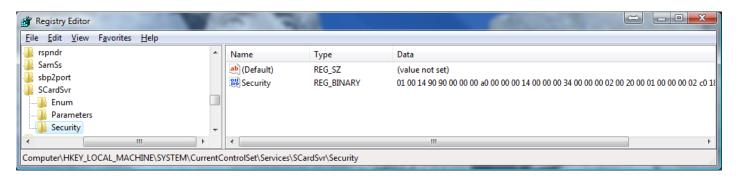
Go to the Enum folder and verify this information.



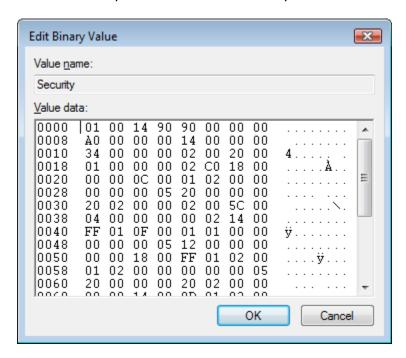
Go to the Parameters folder and verify this information.



## Go to Security folder and verify this information



Here is the binary information for the Security folder. Follow the numbers down the left side.



Here is the binary information for the Security folder. Follow the numbers down the left side. (Continued)

